









newsaimotorspunjab@rediffmail.com

12 Mar 2018

Order ID:



Automobile from dealer in good condition is valued at

Rs. 25,43,255 - Rs. 27,00,569

Audi Q7 2010 3.0 Tdi



A 75,000

2010

Vehicle Price in All Conditions



FAIR

Rs.24,79,673 - Rs.26,33,055



VERY GOOD

Rs.26,06,835 - Rs.27,68,083



EXCELLENT

Rs.26,70,417 - Rs.28,35,598

Vehicle Details

Make Audi

Model Q7

Year 2010

Trim 3.0 Tdi

KM Driven 75,000 kms

City Delhi

Owner One

Accident None

Color White

Advanced Evaluation Conditions

GOOD

Transmission, Suspension, Steering, Frame, Engine, Electrical, Car Interior, Car Exterior, Brakes, AC

Disclaimer















newsaimotorspunjab@rediffmail.com

Order ID:

12 Mar 2018





Total Cost of Ownership



Rs. 86,50,051

Rs. 67,80,137

Rs. 23,03,401

Rs. 23,57,110



Disclaimer











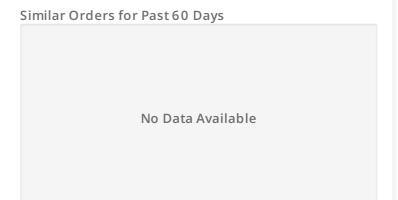


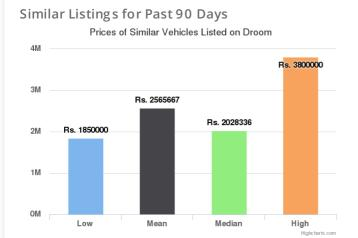


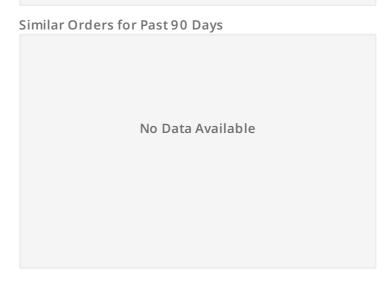
newsaimotorspunjab@rediffmail.com

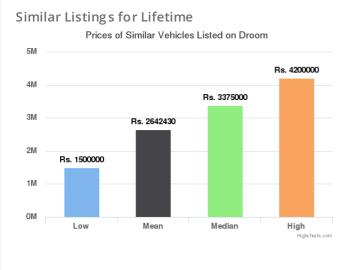
Order ID:
12 Mar 2018

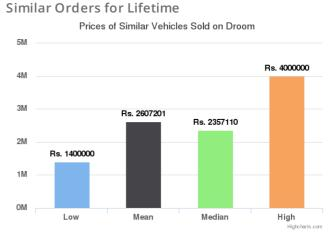












Disclaimer















Order ID:

newsaimotorspunjab@rediffmail.com

12 Mar 2018

Component Health Check

A vehicle undergoes enormous wear and tear with time. It is often imperative to inspect and replace parts of the vehicle on a timely basis to keep it in prime condition. These aspects often go unnoticed and become real pain points with time. Use the Component Health Check for maintaining your vehicle components without any hassles. It would provide the list of parts to be inspected every subsequent year based on their age to help you find out the parts needing replacement.





*This is a suggestive list and is not based on the actual physical inspection of this vehicle

Disclaimer

















Order ID:

newsaimotorspunjab@rediffmail.com

12 Mar 2018

Glossary

New Vehicle Price Now: This provides the current On-Road Price of a new vehicle of the same Make-Model-Trim **New Vehicle Price Then:** This provides the On-Road Price of the vehicle at the time it was purchased in brand new condition.

Total Cost of Ownership: This provides the total cost of owning this vehicle which includes the cost of running this vehicle and its maintenance cost over the next 5 years

What Others Paid: This provides an estimated value of the price paid by others for a similar used vehicle. However, the final valuation provided might vary based on the city, condition of the car and many other factors.

Next 3 Year Depreciation of the Vehicle: This provides an estimated price that your used vehicle would fetch or an estimated price that you would have to pay for a similar vehicle over the next 3 years.

Similar Listings for Past 60 days/Past 90 days/Lifetime: This provides some data points regarding similar vehicles that have been listed on Droom in the respective duration. Low and High provide the Lowest and the Highest Values Quoted for similar vehicles whereas Mean and Median indicate the average and median values.

Similar Orders for Past 60 days/Past 90 days/Lifetime: This provides some data points regarding similar vehicles that have been sold on Droom in the respective duration. Low and High provide the Lowest and the Highest Values at which similar vehicles have been sold whereas Mean and Median indicate the average and median values.

Component Health Check: This provides a list of parts that are advised to be inspected every subsequent year based on their age. This would help you find out the parts needing maintenance/replacement.

Disclaimer



