

India's First & Only Algorithmic Pricing Engine for Used Automobiles

OATA DRIVEN



caravan car

sales@caravancar.com

Order ID : 12 Mar 2018





2012 **A** 22.000

| | Vehicle Deta | ehicle Details | | | |
|--|--------------|----------------|--|--|--|
| | Make | Toyota | | | |
| | Model | Fortuner | | | |
| | Year | 2012 | | | |
| | Trim | 3.0 4x2 Mt | | | |
| | KM Driven | 22,000 kms | | | |
| | City | Mumbai | | | |
| | Owner | One | | | |
| | Accident | None | | | |
| | Color | Silver | | | |

Advanced Evaluation Conditions

GOOD

Transmission, Suspension, Steering, Frame, Engine, Electrical, Car Interior, Car Exterior, Brakes, AC

Disclaimer





| ORANGE BOOK VALUE Resale ka MRP | India's Firs | st & Only Algorithmic Pricing En | gine for Used Automobiles | Premium |
|------------------------------------|--------------|--|--|--------------------------------------|
| aravan car ales@caravancar.cor | m | | | Order ID: 12 Mar 2018 |
| New V Price N Rs. 29,42 | Now | New Vehicle Price Then Rs. 27,18,371 | Total Cost of Ownership Rs. 9,63,802 | What Others Paid Rs. 15,51,000 |
| Next 3 Year I Estimated Buy | | | Estimated Selling Price To | o Dealer |
| 2019 | | Rs.11,09,526 | 2019 | Rs.10,46,111 |
| 2020 | | Rs.10,70,795 | 2020 | Rs.10,09,593 |
| 2021 | | Rs.9,37,770 | 2021 | Rs.8,84,172 |

Disclaimer







UNBIASED

S DATA DRIVEN

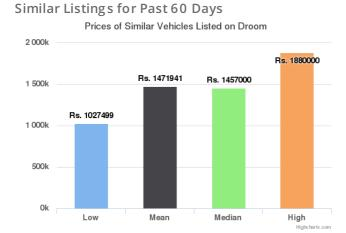


caravan car

sales@caravancar.com

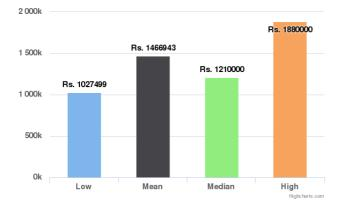
Order ID :

12 Mar 2018



Similar Listings for Past 90 Days



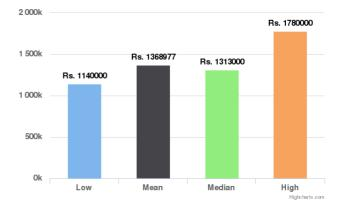


Similar Listings for Lifetime

Prices of Similar Vehicles Listed on Droom 3 000k Rs. 2475000 2 500k 2 000k Rs. 1700000 Rs. 1580359 1 500k 1 000k 500k Rs. 160000 Ok Low Mean Median High

Similar Orders for Past 60 Days

Prices of Similar Vehicles Sold on Droom



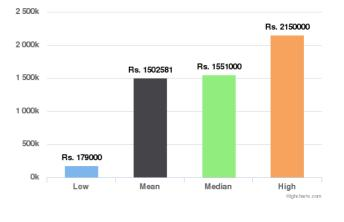
Similar Orders for Past 90 Days

Prices of Similar Vehicles Sold on Droom



Similar Orders for Lifetime

Prices of Similar Vehicles Sold on Droom



Disclaimer





India's First & Only Algorithmic Pricing Engine for Used Automobiles

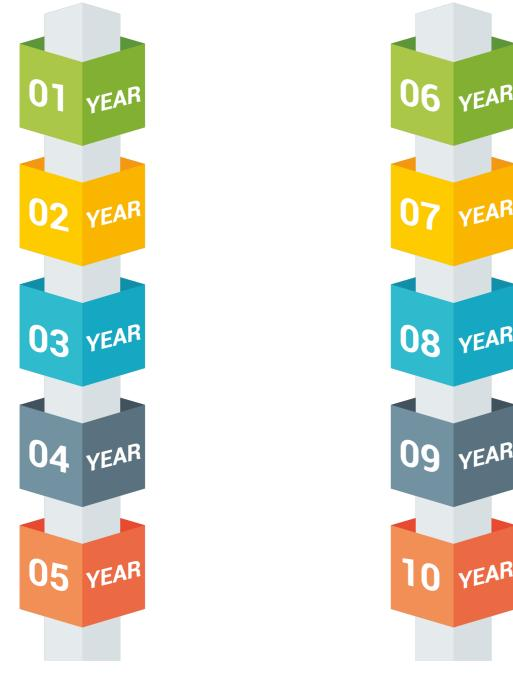
DATA DRIVEN



caravan car sales@caravancar.com Order ID: 12 Mar 2018

Component Health Check

A vehicle undergoes enormous wear and tear with time. It is often imperative to inspect and replace parts of the vehicle on a timely basis to keep it in prime condition. These aspects often go unnoticed and become real pain points with time. Use the Component Health Check for maintaining your vehicle components without any hassles. It would provide the list of parts to be inspected every subsequent year based on their age to help you find out the parts needing replacement.



*This is a suggestive list and is not based on the actual physical inspection of this vehicle

Disclaimer







caravan car

sales@caravancar.com

Order ID: 12 Mar 2018

Glossary

New Vehicle Price Now: This provides the current On-Road Price of a new vehicle of the same Make-Model-Trim

New Vehicle Price Then: This provides the On-Road Price of the vehicle at the time it was purchased in brand new condition.

Total Cost of Ownership: This provides the total cost of owning this vehicle which includes the cost of running this vehicle and its maintenance cost over the next 5 years

What Others Paid: This provides an estimated value of the price paid by others for a similar used vehicle. However, the final valuation provided might vary based on the city, condition of the car and many other factors.

Next 3 Year Depreciation of the Vehicle: This provides an estimated price that your used vehicle would fetch or an estimated price that you would have to pay for a similar vehicle over the next 3 years.

Similar Listings for Past 60 days/Past 90 days/Lifetime: This provides some data points regarding similar vehicles that have been listed on Droom in the respective duration. Low and High provide the Lowest and the Highest Values Quoted for similar vehicles whereas Mean and Median indicate the average and median values.

Similar Orders for Past 60 days/Past 90 days/Lifetime: This provides some data points regarding similar vehicles that have been sold on Droom in the respective duration. Low and High provide the Lowest and the Highest Values at which similar vehicles have been sold whereas Mean and Median indicate the average and median values.

Component Health Check: This provides a list of parts that are advised to be inspected every subsequent year based on their age. This would help you find out the parts needing maintenance/replacement.

Disclaimer



