









## Aatif tejani

maharajamotors@hotmail.com

Order ID: 12 Mar 2018



Rs. 4,39,514 - Rs. 4,66,701

## Mahindra Thar 2012 2.5 Crde



**A** 21.000

2012

## **Vehicle Price in All Conditions**



FAIR

Rs.4,08,121 - Rs.4,33,366



Rs.4,18,585 - Rs.4,44,477



VERY GOOD

Rs.4,29,050 - Rs.4,55,590

## **Vehicle Details**

Make Mahindra

Model Thar

Year 2012

Trim 2.5 Crde

**KM** Driven 21,000 kms

Mumbai City

Owner One

Accident None

Color Red

## **Advanced Evaluation Conditions**

### EXCELLENT

Transmission, Suspension, Steering, Frame, Engine, Electrical, Car Interior, Car Exterior, Brakes, AC

#### Disclaimer















# Aatif tejani

maharajamotors@hotmail.com

Order ID:
12 Mar 2018





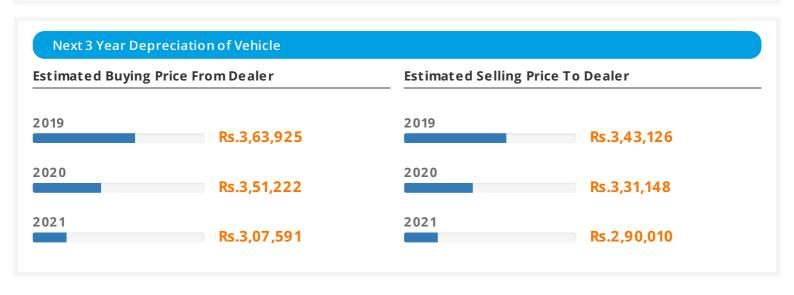
Rs. 8,91,629



NA



Rs. 6,00,000



### Disclaimer











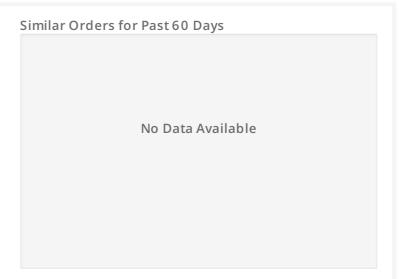


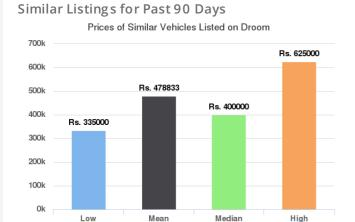


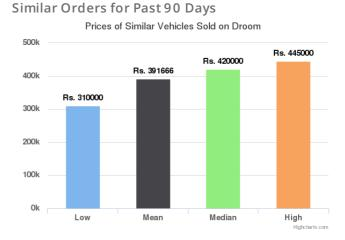
Aatif tejani Order ID:

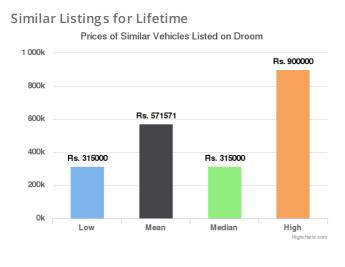


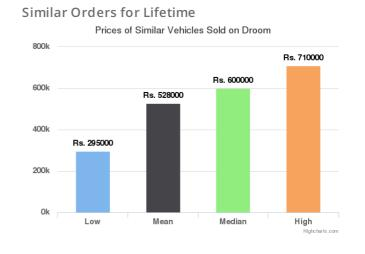












#### Disclaimer















Aatif tejani Order ID:

maharajamotors@hotmail.com

12 Mar 2018

# **Component Health Check**

A vehicle undergoes enormous wear and tear with time. It is often imperative to inspect and replace parts of the vehicle on a timely basis to keep it in prime condition. These aspects often go unnoticed and become real pain points with time. Use the Component Health Check for maintaining your vehicle components without any hassles. It would provide the list of parts to be inspected every subsequent year based on their age to help you find out the parts needing replacement.





\*This is a suggestive list and is not based on the actual physical inspection of this vehicle

# Disclaimer

















### Aatif tejani

maharajamotors@hotmail.com

12 Mar 2018

Order ID:

## **Glossary**

**New Vehicle Price Now:** This provides the current On-Road Price of a new vehicle of the same Make-Model-Trim **New Vehicle Price Then:** This provides the On-Road Price of the vehicle at the time it was purchased in brand new condition.

**Total Cost of Ownership:** This provides the total cost of owning this vehicle which includes the cost of running this vehicle and its maintenance cost over the next 5 years

**What Others Paid:** This provides an estimated value of the price paid by others for a similar used vehicle. However, the final valuation provided might vary based on the city, condition of the car and many other factors.

**Next 3 Year Depreciation of the Vehicle:** This provides an estimated price that your used vehicle would fetch or an estimated price that you would have to pay for a similar vehicle over the next 3 years.

**Similar Listings for Past 60 days/Past 90 days/Lifetime:** This provides some data points regarding similar vehicles that have been listed on Droom in the respective duration. Low and High provide the Lowest and the Highest Values Quoted for similar vehicles whereas Mean and Median indicate the average and median values.

**Similar Orders for Past 60 days/Past 90 days/Lifetime:** This provides some data points regarding similar vehicles that have been sold on Droom in the respective duration. Low and High provide the Lowest and the Highest Values at which similar vehicles have been sold whereas Mean and Median indicate the average and median values.

**Component Health Check:** This provides a list of parts that are advised to be inspected every subsequent year based on their age. This would help you find out the parts needing maintenance/replacement.

#### Disclaimer



