

OATA DRIVEN

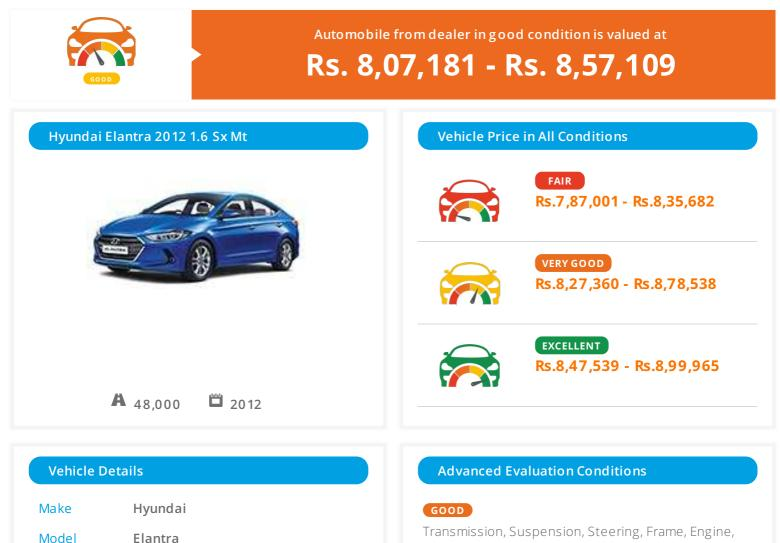
INDEPENDENT

Premium

Sandeep Singh

sandeepchanson@yahoo.in

Order ID: 12 Mar 2018



					0.	
Electrical,	Car In	terior,	Car	Exterior,	Brakes,	AC

Disclaimer

Year

Trim

City

Owner

Accident

Color

KM Driven

2012

Delhi

One

None

Black

1.6 Sx Mt

48,000 kms





ORANGE BOOK VALUE Resale ka MRP	India's Firs	Premium			
Sandeep Sing				Order ID: 12 Mar 2018	
(🚔)	vehicle Now 2,591	New Vehicle Price Then Rs. 17,76,177	Total Cost of Ownership Rs. 6,58,144	What Others Paid Rs. 9,00,000	
Next 3 Yea	r Depreciatic Jying Price Fr		Estimated Selling Price To Dealer		
2019		Rs.7,07,618	2019	Rs.6,67,174	
2020		Rs.6,82,917	2020	Rs.6,43,884	
2021		Rs.5,98,079	2021	Rs.5,63,896	

Disclaimer





INDEPENDENT

Similar Listings for Past 60 Days

UNBIASED 💣 DATA DRIVEN



Sandeep Singh

sandeepchanson@yahoo.in

Order ID: 12 Mar 2018

No Data Available

Similar Listings for Past 90 Days

No Data Available

Similar Orders for Past 90 Days

No Data Available

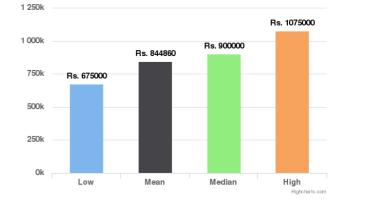
No Data Available

Similar Listings for Lifetime



Similar Orders for Lifetime

Prices of Similar Vehicles Sold on Droom



Disclaimer







India's First & Only Algorithmic Pricing Engine for Used Automobiles

INDEPENDENT UNBIASED

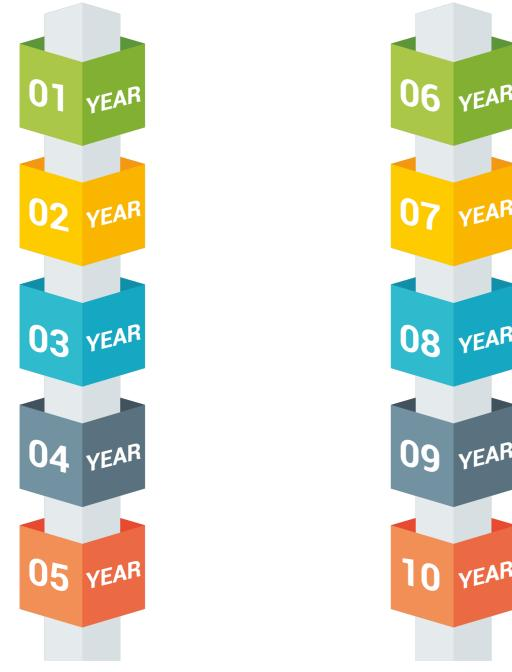
🗳 DATA DRIVEN



Sandeep Singh sandeepchanson@yahoo.in Order ID: 12 Mar 2018

Component Health Check

A vehicle undergoes enormous wear and tear with time. It is often imperative to inspect and replace parts of the vehicle on a timely basis to keep it in prime condition. These aspects often go unnoticed and become real pain points with time. Use the Component Health Check for maintaining your vehicle components without any hassles. It would provide the list of parts to be inspected every subsequent year based on their age to help you find out the parts needing replacement.



*This is a suggestive list and is not based on the actual physical inspection of this vehicle

Disclaimer







Sandeep Singh

sandeepchanson@yahoo.in

Order ID: 12 Mar 2018

Glossary

New Vehicle Price Now: This provides the current On-Road Price of a new vehicle of the same Make-Model-Trim

New Vehicle Price Then: This provides the On-Road Price of the vehicle at the time it was purchased in brand new condition.

Total Cost of Ownership: This provides the total cost of owning this vehicle which includes the cost of running this vehicle and its maintenance cost over the next 5 years

What Others Paid: This provides an estimated value of the price paid by others for a similar used vehicle. However, the final valuation provided might vary based on the city, condition of the car and many other factors.

Next 3 Year Depreciation of the Vehicle: This provides an estimated price that your used vehicle would fetch or an estimated price that you would have to pay for a similar vehicle over the next 3 years.

Similar Listings for Past 60 days/Past 90 days/Lifetime: This provides some data points regarding similar vehicles that have been listed on Droom in the respective duration. Low and High provide the Lowest and the Highest Values Quoted for similar vehicles whereas Mean and Median indicate the average and median values.

Similar Orders for Past 60 days/Past 90 days/Lifetime: This provides some data points regarding similar vehicles that have been sold on Droom in the respective duration. Low and High provide the Lowest and the Highest Values at which similar vehicles have been sold whereas Mean and Median indicate the average and median values.

Component Health Check: This provides a list of parts that are advised to be inspected every subsequent year based on their age. This would help you find out the parts needing maintenance/replacement.

Disclaimer



