

INDEPENDENT

UNBIASED

🗳 DATA DRIVEN



Nandit Rajpura **Order ID :** 12 Mar 2018 nandit.rajpura@gmail.com Automobile from dealer in very good condition is valued at Rs. 16,63,053 - Rs. 17,65,921 Toyota Fortuner 2013 3.0 4x4 At **Vehicle Price in All Conditions** FAIR Rs.15,81,928 - Rs.16,79,779 GOOD Rs.16,22,490 - Rs.17,22,850 EXCELLENT Rs.17,03,614 - Rs.18,08,993 2013 **A** 51.302 **Vehicle Details Advanced Evaluation Conditions** Make Toyota VERY-GOOD Transmission, Suspension, Steering, Frame, Engine, Model Fortuner Electrical, Car Interior, Car Exterior, Brakes, AC Year 2013 Trim 3.0 4x4 At **KM** Driven 51.302 kms Ahmedabad City

Disclaimer

Owner

Accident

Color

The Orange Book Value or any pricing or valuation mentioned in the report is an indicative pricing, generated based on proprietary patented methodology of Droom and/ or its affiliates/partners/subsidiaries. The actual price of the vehicle/ mobile device may vary based on actual condition of the vehicle/ mobile device and several other parameters. Droom cannot be held responsible for any losses incurred or liabilities arising by the party relying on this report.



One

None

White



CRANGE BOOK VALUE Resale ka MRP	India's First & Only	Algorithmic Pricing	Engine for Used Automobil 💸 DATA DRIVEN	es Premium	
Nandit Rajpura nandit.rajpura@gmail.c	om			Order ID: 12 Mar 2018	
Rs. 32,73,5	ow	New Vehicle Price Then 8s. 30,84,771	Total Cost Ownership Rs. 14,15,163		
	Next 3 Year Depreciation of Vehicle Estimated Buying Price From Dealer			Estimated Selling Price To Dealer	
2019	Rs.14	,29,805	2019	Rs.13,35,198	
2020	Rs.12	,74,790	2020	Rs.11,90,440	
2021	Rs.12	,29,129	2021	Rs.11,47,801	

Disclaimer







UNBIASED

🗳 DATA DRIVEN

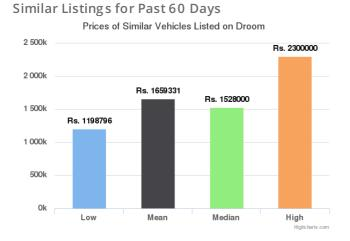


Order ID:

12 Mar 2018

Nandit Rajpura

nandit.rajpura@gmail.com



Similar Listings for Past 90 Days

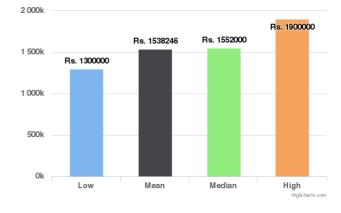


Similar Listings for Lifetime

Prices of Similar Vehicles Listed on Droom 3 000k Bs. 2500000 2 500k 2 000k Rs. 1757409 Rs. 1650000 1 500k Rs. 1198796 1 000k 500k 0k Low Mean Median High

Similar Orders for Past 60 Days

Prices of Similar Vehicles Sold on Droom



Similar Orders for Past 90 Days

Prices of Similar Vehicles Sold on Droom



Similar Orders for Lifetime

Prices of Similar Vehicles Sold on Droom



Disclaimer







India's First & Only Algorithmic Pricing Engine for Used Automobiles

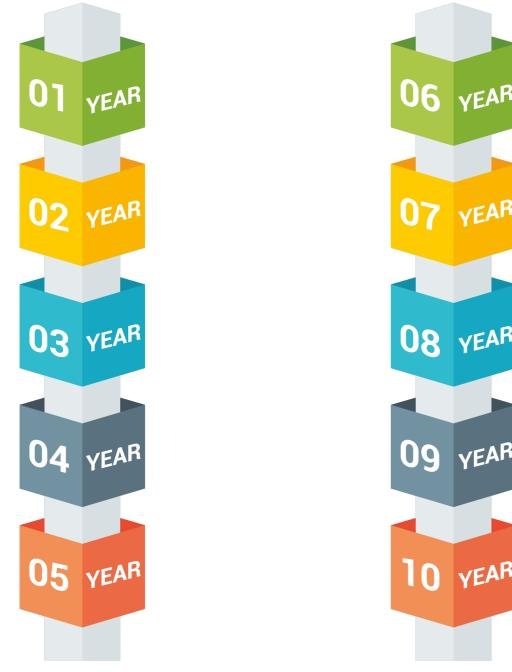
DATA DRIVEN



Nandit Rajpura nandit.rajpura@gmail.com Order ID: 12 Mar 2018

Component Health Check

A vehicle undergoes enormous wear and tear with time. It is often imperative to inspect and replace parts of the vehicle on a timely basis to keep it in prime condition. These aspects often go unnoticed and become real pain points with time. Use the Component Health Check for maintaining your vehicle components without any hassles. It would provide the list of parts to be inspected every subsequent year based on their age to help you find out the parts needing replacement.



*This is a suggestive list and is not based on the actual physical inspection of this vehicle

Disclaimer







Nandit Rajpura

nandit.rajpura@gmail.com

Order ID: 12 Mar 2018

Glossary

New Vehicle Price Now: This provides the current On-Road Price of a new vehicle of the same Make-Model-Trim

New Vehicle Price Then: This provides the On-Road Price of the vehicle at the time it was purchased in brand new condition.

Total Cost of Ownership: This provides the total cost of owning this vehicle which includes the cost of running this vehicle and its maintenance cost over the next 5 years

What Others Paid: This provides an estimated value of the price paid by others for a similar used vehicle. However, the final valuation provided might vary based on the city, condition of the car and many other factors.

Next 3 Year Depreciation of the Vehicle: This provides an estimated price that your used vehicle would fetch or an estimated price that you would have to pay for a similar vehicle over the next 3 years.

Similar Listings for Past 60 days/Past 90 days/Lifetime: This provides some data points regarding similar vehicles that have been listed on Droom in the respective duration. Low and High provide the Lowest and the Highest Values Quoted for similar vehicles whereas Mean and Median indicate the average and median values.

Similar Orders for Past 60 days/Past 90 days/Lifetime: This provides some data points regarding similar vehicles that have been sold on Droom in the respective duration. Low and High provide the Lowest and the Highest Values at which similar vehicles have been sold whereas Mean and Median indicate the average and median values.

Component Health Check: This provides a list of parts that are advised to be inspected every subsequent year based on their age. This would help you find out the parts needing maintenance/replacement.

Disclaimer



