

INDEPENDENT

UNBIASED

🗳 DATA DRIVEN



Sunny Grover

gee_geemotors2007@yahoo.co.in

Order ID: 12 Mar 2018



Automobile from dealer in good condition is valued at **Rs. 66,61,840 - Rs. 70,73,912**

Audi A8 L 2013 3.0 Tdi Quattro	Vehicle Price in All Conditions
	FAIR Rs.64,95,294 - Rs.68,97,065
	VERY GOOD Rs.68,28,386 - Rs.72,50,760
A 37,000 D 2013	EXCELLENT Rs.69,94,932 - Rs.74,27,608
Vehicle Details	Advanced Evaluation Conditions

Vehicle Details	
Make	Audi
Model	A8 L
Year	2013
Trim	3.0 Tdi Quattro
KM Driven	37,000 kms
City	Delhi
Owner	Two
Accident	None
Color	White

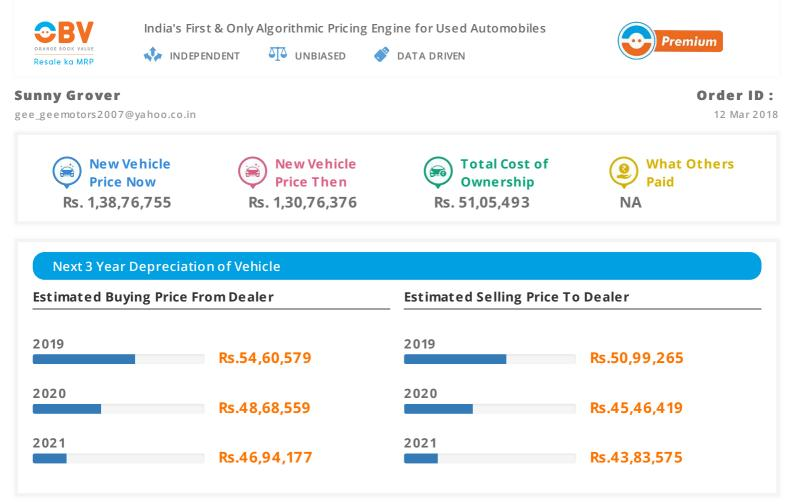
GOOD

Transmission, Suspension, Steering, Frame, Engine, Electrical, Car Interior, Car Exterior, Brakes, AC

Disclaimer







Disclaimer







UNBIASED

INDEPENDENT

🔗 DATA DRIVEN



Sunny Grover

gee_geemotors2007@yahoo.co.in

Similar Listings for Past 60 Days

Order ID :

12 Mar 2018
Similar Orders for Past 60 Days

No Data Available

Similar Listings for Past 90 Days

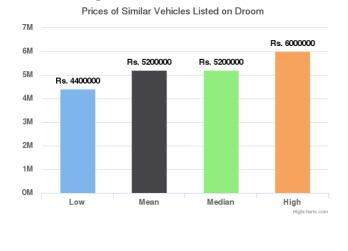
No Data Available

Similar Orders for Past 90 Days

No Data Available

No Data Available

Similar Listings for Lifetime



Similar Orders for Lifetime		
No Data Available		

Disclaimer







India's First & Only Algorithmic Pricing Engine for Used Automobiles

INDEPENDENT UNBIASED

🗳 DATA DRIVEN



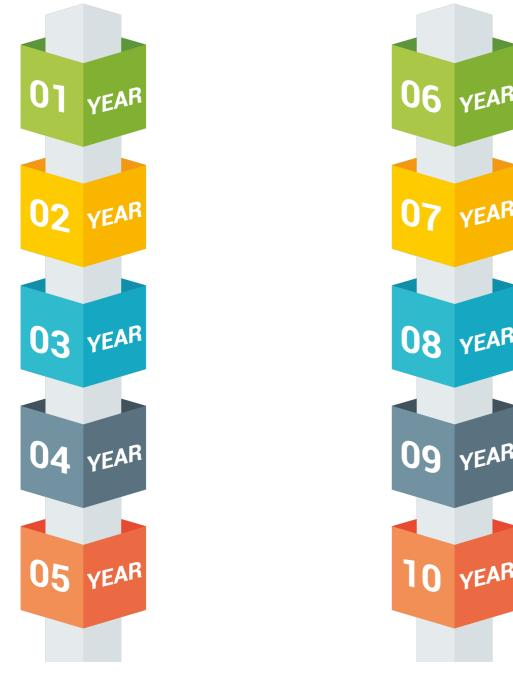
Sunny Grover

gee_geemotors2007@yahoo.co.in

Order ID: 12 Mar 2018

Component Health Check

A vehicle undergoes enormous wear and tear with time. It is often imperative to inspect and replace parts of the vehicle on a timely basis to keep it in prime condition. These aspects often go unnoticed and become real pain points with time. Use the Component Health Check for maintaining your vehicle components without any hassles. It would provide the list of parts to be inspected every subsequent year based on their age to help you find out the parts needing replacement.



*This is a suggestive list and is not based on the actual physical inspection of this vehicle

Disclaimer







Sunny Grover

gee_geemotors2007@yahoo.co.in

Order ID: 12 Mar 2018

Glossary

New Vehicle Price Now: This provides the current On-Road Price of a new vehicle of the same Make-Model-Trim

New Vehicle Price Then: This provides the On-Road Price of the vehicle at the time it was purchased in brand new condition.

Total Cost of Ownership: This provides the total cost of owning this vehicle which includes the cost of running this vehicle and its maintenance cost over the next 5 years

What Others Paid: This provides an estimated value of the price paid by others for a similar used vehicle. However, the final valuation provided might vary based on the city, condition of the car and many other factors.

Next 3 Year Depreciation of the Vehicle: This provides an estimated price that your used vehicle would fetch or an estimated price that you would have to pay for a similar vehicle over the next 3 years.

Similar Listings for Past 60 days/Past 90 days/Lifetime: This provides some data points regarding similar vehicles that have been listed on Droom in the respective duration. Low and High provide the Lowest and the Highest Values Quoted for similar vehicles whereas Mean and Median indicate the average and median values.

Similar Orders for Past 60 days/Past 90 days/Lifetime: This provides some data points regarding similar vehicles that have been sold on Droom in the respective duration. Low and High provide the Lowest and the Highest Values at which similar vehicles have been sold whereas Mean and Median indicate the average and median values.

Component Health Check: This provides a list of parts that are advised to be inspected every subsequent year based on their age. This would help you find out the parts needing maintenance/replacement.

Disclaimer

