

INDEPENDENT

🗳 DATA DRIVEN



Sunny Grover

gee_geemotors2007@yahoo.co.in

Order ID: 12 Mar 2018

Toyota Fortuner 2015 2.5 4x2 Mt Trd Sportivo	Vehicle Price in All Conditions
	FAIR Rs.17,63,737 - Rs.18,72,834
<u> 8</u>	GOOD Rs.18,08,961 - Rs.19,20,855
	VERY GOOD Rs.18,54,185 - Rs.19,68,877

Transmission, Suspension, Steering, Frame, Engine, Electrical, Car Interior, Car Exterior, Brakes, AC

Disclaimer

Model

Year

Trim

City

Owner

Accident

Color

KM Driven

Fortuner

32,000 kms

2.5 4x2 Mt Trd Sportivo

2015

Delhi

Two

None

White





			Premium
ND EP END EN	NT 🎝 UNBIASED 🍕	DATA DRIVEN	
yahoo.co.in			Order ID 12 Mar 201
ehicle Jow	New Vehicle Price Then	Total Cost of Ownership	What Others Paid
	Rs. 29,04,675	NA	Rs. 24,12,500
		Estimated Selling Price T	o Dealer
R	s.14,95,754	2019	Rs.13,85,924
R	5.13,61,623	2020	Rs.12,61,641
		2021	
	independent by a hoo.co.in chicle bow Depreciation of ing Price From I Rs	Vyahoo.co.in ehicle Now New Vehicle Price Then	ehicle Now Price Then Rs. 29,04,675 Total Cost of Ownership NA Depreciation of Vehicle ing Price From Dealer Estimated Selling Price To 2019

Disclaimer







UNBIASED

🗳 DATA DRIVEN



Sunny Grover

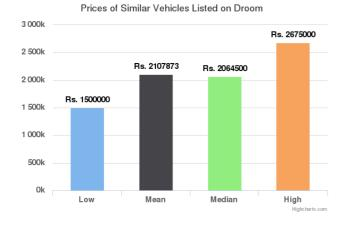
gee_geemotors2007@yahoo.co.in

Order ID :

12 Mar 2018



Similar Listings for Past 90 Days



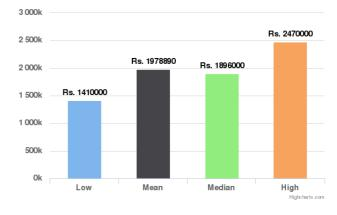
Similar Listings for Lifetime

3 500k Rs. 2900000 3 000k Bs. 2600000 2 500k Rs. 2260892 2 000k 1 500k 1 000k 500k Rs. 220800 Ok Mean Median High Low

Prices of Similar Vehicles Listed on Droom

Similar Orders for Past 60 Days

Prices of Similar Vehicles Sold on Droom



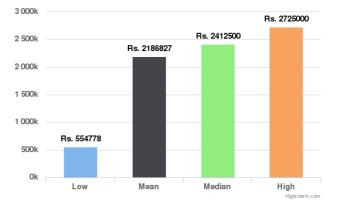
Similar Orders for Past 90 Days

Prices of Similar Vehicles Sold on Droom



Similar Orders for Lifetime

Prices of Similar Vehicles Sold on Droom



Disclaimer







India's First & Only Algorithmic Pricing Engine for Used Automobiles

INDEPENDENT UNBIASED

🗳 DATA DRIVEN



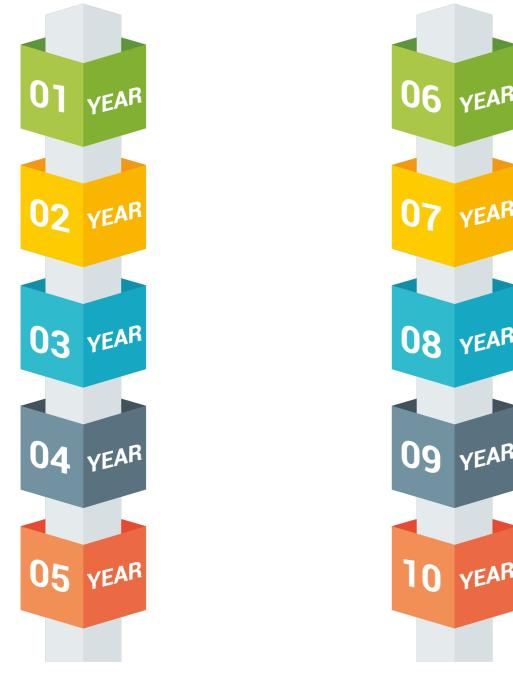
Sunny Grover

gee_geemotors2007@yahoo.co.in

Order ID: 12 Mar 2018

Component Health Check

A vehicle undergoes enormous wear and tear with time. It is often imperative to inspect and replace parts of the vehicle on a timely basis to keep it in prime condition. These aspects often go unnoticed and become real pain points with time. Use the Component Health Check for maintaining your vehicle components without any hassles. It would provide the list of parts to be inspected every subsequent year based on their age to help you find out the parts needing replacement.



*This is a suggestive list and is not based on the actual physical inspection of this vehicle

Disclaimer







Sunny Grover

gee_geemotors2007@yahoo.co.in

Order ID: 12 Mar 2018

Glossary

New Vehicle Price Now: This provides the current On-Road Price of a new vehicle of the same Make-Model-Trim

New Vehicle Price Then: This provides the On-Road Price of the vehicle at the time it was purchased in brand new condition.

Total Cost of Ownership: This provides the total cost of owning this vehicle which includes the cost of running this vehicle and its maintenance cost over the next 5 years

What Others Paid: This provides an estimated value of the price paid by others for a similar used vehicle. However, the final valuation provided might vary based on the city, condition of the car and many other factors.

Next 3 Year Depreciation of the Vehicle: This provides an estimated price that your used vehicle would fetch or an estimated price that you would have to pay for a similar vehicle over the next 3 years.

Similar Listings for Past 60 days/Past 90 days/Lifetime: This provides some data points regarding similar vehicles that have been listed on Droom in the respective duration. Low and High provide the Lowest and the Highest Values Quoted for similar vehicles whereas Mean and Median indicate the average and median values.

Similar Orders for Past 60 days/Past 90 days/Lifetime: This provides some data points regarding similar vehicles that have been sold on Droom in the respective duration. Low and High provide the Lowest and the Highest Values at which similar vehicles have been sold whereas Mean and Median indicate the average and median values.

Component Health Check: This provides a list of parts that are advised to be inspected every subsequent year based on their age. This would help you find out the parts needing maintenance/replacement.

Disclaimer

